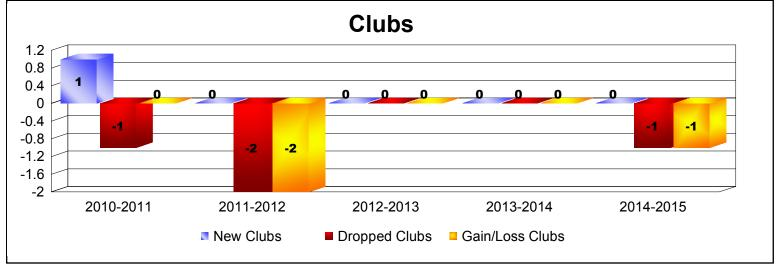
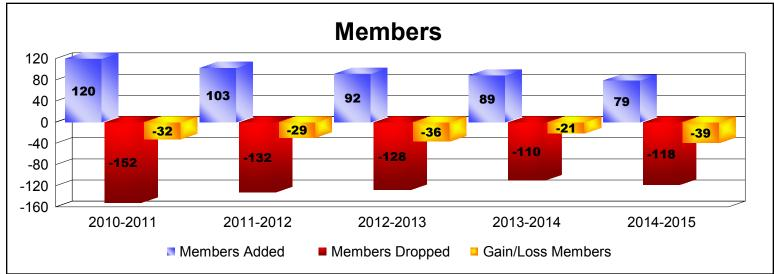
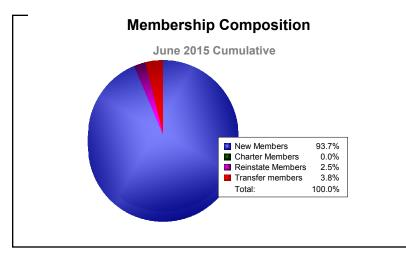
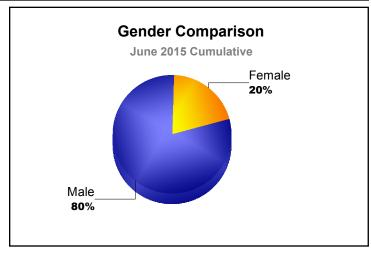
District 9 NC As of June 2015 Cumulative

Year	New Clubs	Dropped Clubs	Gain/ Loss Clubs	New Members	Charter Members	Reinstate Members	Transfer Members	Total Member Added	Total Members Dropped	Gain/ Loss Members
2010-2011	1	-1	0	70	35	12	3	120	-152	-32
2011-2012	0	-2	-2	95	0	4	4	103	-132	-29
2012-2013	0	0	0	88	2	0	2	92	-128	-36
2013-2014	0	0	0	86	0	1	2	89	-110	-21
2014-2015	0	-1	-1	74	0	2	3	79	-118	-39
Average	0	-1	-1	83	7	4	3	97	-128	-31









MBR0065 Page 1 of 1 7/23/2015 9:10:36AM